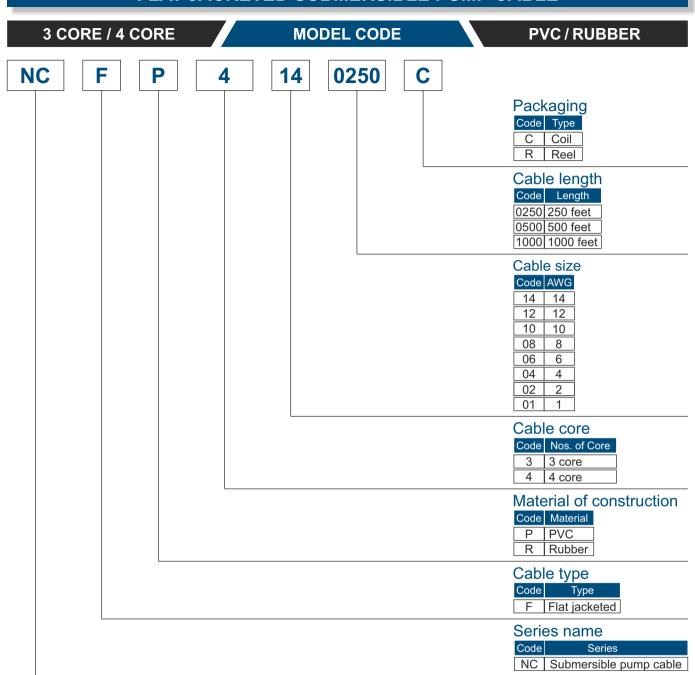






### FLAT JACKETED SUBMERSIBLE PUMP CABLE





## FLAT JACKETED SUBMERSIBLE PUMP CABLE

### **HEAVY DUTY**

### **GENERAL DATA**

### **PVC & RUBBER**

#### **FEATURES**

Operating temperature range

**PVC**: -95°F (-35°C) to 167°F (75°C)

RUBBER: -149°F (-65°C) to 239°F (115°C)

- ▶ The insulation used on cables is abrasion resistant.
- ► The cables can work submerged in water and are resistant to exposure to sunlight.
- Cables are marked sequentially for length and specification.
- ► The cables are available in standard packings as mentioned below. Special length or packaging can be provided on request.
- Outer sheath Color Blue for Rubber cable.
- ▶ Outer sheath Color Grey for PVC cable.

#### **APPLICATIONS**

Northam submersible cables are designed and manufactured for wiring of ground water submersible pumps.

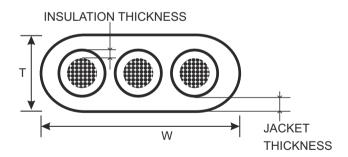
#### **TECHNICAL SPECIFICATIONS**

Cables are manufactured using bare stranded and annealed electrical grade copper conductors and are rated at 600 Volts. They are insulated with a specially compounded PVC / Rubber insulation material.

#### STANDARD LENGTH CABLE PACKING

▶ 250 Feet in coil, 500 and 1000 Feet in wooden reel.

#### **3 CORE CABLE**



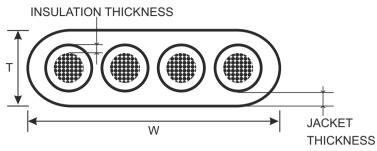
3 CORE CABLE DIMENSIONS CHART									
AWG	Stranding	Stranding Insulation	Jacket	w	т	Part Number			
AVVG	Nos / in	Thickness	Thickness	VV 1		PVC	RUBBER		
		41/0.010 0.045			0.596 0.258 NCF-P-3-14-0500-R	NCF-P-3-14-0250-C	NCF-R-3-14-0250-C		
14/2 with Ground	41/0.010		0.045	0.596		NCF-R-3-14-0500-R			
						NCF-P-3-14-1000-R	NCF-R-3-14-1000-R		
	65/0.010 0.04		0.045		0.667 0.282 NCF-P-3-12-0500-R NCF-F	NCF-P-3-12-0250-C	NCF-R-3-12-0250-C		
12/2 with Ground		0.045		0.667		NCF-R-3-12-0500-R			
						NCF-P-3-12-1000-R	NCF-R-3-12-1000-R		
	105/0.010 0.045					NCF-P-3-10-0250-C	NCF-R-3-10-0250-C		
10/2 with Ground		0.045	0.045	0.737	0.305	NCF-P-3-10-0500-R	NCF-R-3-10-0500-R		
						NCF-P-3-10-1000-R	NCF-R-3-10-1000-R		

Note: Two conductor cable: Black, White and Green as ground.
All Dimensions are in Inches.



## FLAT JACKETED SUBMERSIBLE PUMP CABLE

### **4 CORE CABLE**



4 CORE CABLE DIMENSIONS CHART									
AWG	Stranding	Insulation	Jacket	w	Т	Part Number			
AVVG	Nos / in	Thickness	Thickness	VV		PVC	Rubber		
						NCF-P-4-14-0250-C	NCF-R-4-14-0250-C		
14/3 with Ground	41/0.010	0.045	0.045	0.764	0.258	NCF-P-4-14-0500-R	NCF-R-4-14-0500-R		
						NCF-P-4-14-1000-R	NCF-R-4-14-1000-R		
						NCF-P-4-12-0250-C	NCF-R-4-12-0250-C		
12/3 with Ground	65/0.010	0.045	0.045	0.859	0.282	NCF-P-4-12-0500-R	NCF-R-4-12-0500-R		
						NCF-P-4-12-1000-R	NCF-R-4-12-1000-R		
						NCF-P-4-10-0250-C	NCF-R-4-10-0250-C		
10/3 with Ground	105/0.010	0.045	0.045	0.953	0.305	NCF-P-4-10-0500-R	NCF-R-4-10-0500-R		
						NCF-P-4-10-1000-R	NCF-R-4-10-1000-R		
8/3 with #10 Ground	168/0.010 (8 ga)	0.060	0.050	1.219	0.401	NCF-P-4-8-0250-R	NCF-R-4-8-0250-R		
	105/0.010 (10 ga)					NCF-P-4-8-0500-R	NCF-R-4-8-0500-R		
6/3 with # 8 Ground	266/0.010 (6 ga)	0.060	0.050	1.422	0.440	NCF-P-4-6-0250-R	NCF-R-4-6-0250-R		
	168/0.010 (8 ga)					NCF-P-4-6-0500-R	NCF-R-4-6-0500-R		
4/3 with # 8 Ground	420/0.010 (4 ga)	0.060	0.050	1.635	0.511	NCF-P-4-4-0250-R	NCF-R-4-4-0250-R		
	168/0.010 (8 ga)					NCF-P-4-4-0500-R	NCF-R-4-4-0500-R		
2/3 with # 6 Ground	665/0.010 (2 ga)	0.060	0.065	1.857	0.572	NCF-P-4-2-0250-R	NCF-R-4-2-0250-R		
	266/0.010 (6 ga)					NCF-P-4-2-0500-R	NCF-R-4-2-0500-R		
1/3 with # 6 Ground	1045/0.010 (1 ga)	0.079	0.059	2.157	0.685	NCF-P-4-1-0250-R	NCF-R-4-1-0250-R		
	266/0.010 (6 ga)					NCF-P-4-1-0500-R	NCF-R-4-1-0500-R		

Note: Three conductor cable: Black, Yellow, Red and Green as ground.
All Dimensions are in Inches.



## FLAT JACKETED SUBMERSIBLE PUMP CABLE

3 CORE PVC CABLE PACKAGING DATA									
Cabla Sina	Standard Package Reel details Coil weight LBS Reel weight LBS								
Cable Size	Coil (Feet)	Reel (Feet)	500 Feet	1000 Feet	250 Feet	500 Feet	1000 Feet		
14/2 with Ground	250	500 / 1000	N16	N23	27	75	139		
12/2 with Ground	250	500 / 1000	N18	N23	36	99	178		
10/2 with Ground	250	500 / 1000	N23	N24	56	144	181		

3 CORE RUBBER CABLE PACKAGING DATA									
Cabla Siza	Standard Package Reel details Coil weight LBS Reel weight LBS								
Cable Size	Coil (Feet)	Reel (Feet)	500 Feet	1000 Feet	250 Feet	500 Feet	1000 Feet		
14/2 with Ground	250	500 / 1000	N16	N23	18	57	103		
12/2 with Ground	250	500 / 1000	N18	N23	27	79	139		
10/2 with Ground	250	500 / 1000	N23	N24	40	114	198		

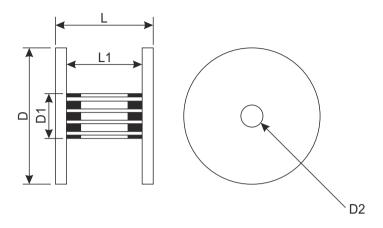
4 CORE PVC CABLE PACKAGING DATA									
Cable Size	Standard Package		Reel details		Coil weight LBS	Reel weight LBS			
Cable Size	Coil (Feet)	Reel (Feet)	500 Feet	1000 Feet	250 Feet	500 Feet	1000 Feet		
14/3 with Ground	250	500 / 1000	N16	N23	37	95	180		
12/3 with Ground	250	500 / 1000	N18	N23	54	134	248		
10/3 with Ground	250	500 / 1000	N23	N24	72	177	214		
8/3 with #10 Ground	*	500 / 1000	N23	N27	*	266	511		
6/3 with # 8 Ground	*	500 / 1000	N27	N30	*	384	738		
4/3 with # 8 Ground	*	500 / 1000	N27	N32	*	554	1077		
2/3 with # 6 Ground	*	500 / 1000	N32	N40					
1/3 with # 6 Ground	*	500 / 1000	N36	N42					

4 CORE RUBBER CABLE PACKAGING DATA									
Cabla Siza	Standard Package		Reel details		Coil weight LBS	Reel weight LBS			
Cable Size	Coil (Feet)	Reel (Feet)	500 Feet	1000 Feet	250 Feet	500 Feet	1000 Feet		
14/3 with Ground	250	500 / 1000	N16	N23	25	72	134		
12/3 with Ground	250	500 / 1000	N18	N23	37	101	183		
10/3 with Ground	250	500 / 1000	N23	N24	53	139	250		
8/3 with #10 Ground	*	500 / 1000	N23	N27	*	199	375		
6/3 with # 8 Ground	*	500 / 1000	N27	N30	*	291	545		
4/3 with # 8 Ground	*	500 / 1000	N27	N32	*	417	802		
2/3 with # 6 Ground	*	500 / 1000	N32	N40					
1/3 with # 6 Ground	*	500 / 1000	N36	N42					



### FLAT JACKETED SUBMERSIBLE PUMP CABLE

### **CABLE REEL DIMENSION DATA**



L = Outside Width

L1 = Traverse Width


D = Flange Dimeter

D1 = Drum Dimeter

D2 = Arbor Hole Diameter

REEL	L	L1	D	D1	D2	Weight (lbs)
N16	12-1/4"	11"	16"	5"	2"	22
N18	13"	12"	18"	5"	2"	27
N23	13-1/4"	12"	24"	10"	3"	33
N24	19-1/4"	18"	24"	10"	3"	38
N27	21-1/4"	18"	27"	12"	3"	44
N30	21"	18"	30"	12"	3"	51
N32	28-1/4"	24"	32"	14"	3"	58
N36	26"	22"	36"	14"	3"	62
N40	28-1/4"	24"	40"	17"	3"	77
N42	27"	22"	42"	16"	3"	82

Note: All Dimensions are in Inches





Phone: +1-570-659-7200, Email: sales@northam-inc.com